

# Welcome! Please scan the sli.do QR code to ask questions during the presentation! —



Sli.do Code: 5539298

1



# Blood Typing and Clinical Use

What are the blood types? Why do they matter?

#### **Michael Smith**

BSc, UBC MD Class of 2026 Island Medical Program

May 10, 2023 6:15PM – 7:30 PM PST



THE UNIVERSITY OF BRITISH COLUMBIA Faculty of Medicine





# **About Me**

## Intro and Medical School



Hello! I'm Michael Smith, a 1st year medical student from UBC's Island Medical Program.

I'm from White Rock, BC, went to Earl Marriott Secondary (Class of 2016) and UBC Vancouver (Class of 2020, BSc Major in Pharmacology).

#### **Medical School:**

I started medical school in August 2022 and will graduate in 2026. I am happy to answer to any questions you may have at the end of this lecture where I will talk a bit about my journey and what I wish I knew when I was your age!


#### My Why:



# **Territorial Acknowledgement**

I would like to begin by acknowledging that I am joining you from the unceded territory of the Kumeyaay nation. The Kumeyaay people continue to maintain their political sovereignty and cultural traditions as vital members of the San Diego Community. I am grateful for the opportunity to work, live, and play on their lands.

I also acknowledge the audience joins from the unceded territory of the ləkwəŋən (Lekwungen) speaking peoples, including the Songhees, Esquimalt, and WSÁNEĆ (hwha - say - netch) peoples whose historical relationships with the land continue to this day.





# **Disclosure and Acknowledgements**

I am a first year medical student. While some clinical information will be presented in this presentation, these talks do not constitute or substitute for medical advice. Please consult with a healthcare provider if you or others you know have any personal health-related concerns.

I am a member of the Island Medical Program Blood Donors Club that volunteers in collaboration with Canadian Blood Services, however there are no financial incentives or other conflicts of interest to declare.

I would like to thank Dr. Laura Tapley for her permission to utilize some of her medical school lecture content in the production of these lecture slides.



# **Todays Agenda**

**Blood Typing and Clinical Use** 

Blood - Structure and TypesBlood Typing TestsWhy Type? Clinical UseCase StudyLet's get started!



# **Todays Agenda**

**Blood Typing and Clinical Use** 

Blood – Structure and Types Blood Typing Tests Why Type? Clinical Use Case Study

BLOOD TYPING AND CLINICAL USE

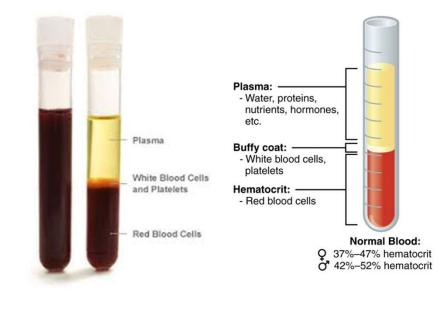
**Medical School** 



#### BLOOD - STRUCTURE AND TYPES

# **Blood: What is it?**

- Structure: special type of connective tissue made up of (2) – Formed elements (cells, proteins, etc.) and Plasma.
- Function: Many!
- Structure determines function:
  - 1) Transporting oxygen to and CO2 away from tissues
  - 2) Forming blood clots
  - 3) Cells and antibodies that fight infection
  - 4) Homeostasis regulation (fluids and waste, temperature, etc.)

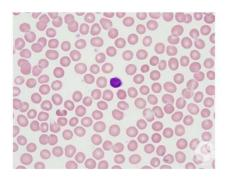


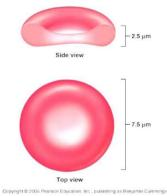
HTTPS://GIVINGBLOOD.ORG/ABOUT-BLOOD/BLOOD-COMPONENTS.ASPX TTPS://COURSES.LUMENLEARNING.COM/SUNY-AP2/CHAPTER/AN-OVERVIEW-OF-BLOOD


#### BLOOD - STRUCTURE AND TYPES

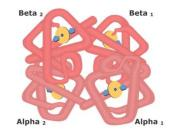
# **The Red Blood Cell**

- **Structure**: Anuclear biconcave disc filled with hemoglobin (Hb)
- Function:
- <u>Structure determines function:</u>
  - Transporting oxygen to and CO2 away from tissues – maximizing surface area
  - 2) Flexible and malleable to navigate capillaries and organs









#### Https://askhematologist.Com/blood-morpholog

<u>Https://www.Researchgate.Net/figure/erythrocyte-biconcave-shape-c2006-pearson-education-from\_fig1\_3244731</u> Https://www.Nisenet.Org/catalog/scientific-image-human-red-blood-cells-sem

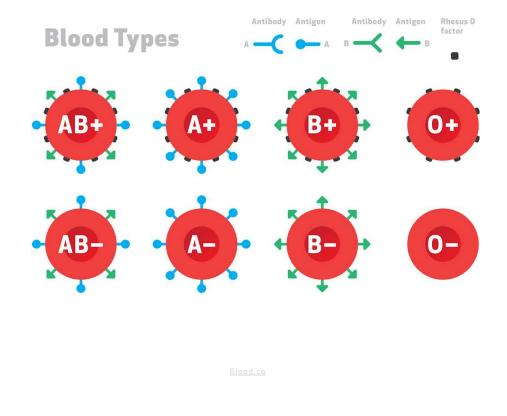
<u>Https://www.Getbodysmart.Com/respiratory-gases-and-their-transport/hemoglobin-structure/</u>

#### BLOOD - STRUCTURE AND TYPES

# **Blood Types**

- Determined by the presence of carbohydrates and proteins on the surface of Red Blood Cells
- 2 Systems of Classification\*
  - 1) ABO
  - 2) Rh Factor

\*Other surface antigens exist (Kell, Kidd, Duffy, Ro (Rh +) etc.) which don't determine type but ARE clinically relevant





#### BLOOD - STRUCTURE AND TYPES

# **Blood Types: ABO**

#### • Function:

- 1) Cell Surface Recognition immune system to identify self
- 2) Identify what is foreign and destroy it (directly / indirectly)

#### • Structure:

- Carbohydrates

   (oligosaccharides) present on the RBC surface
- + Antibodies against what we don't have

	Group A	Group B	Group AB	Group O
Red blood cell type			AB	
Antibodies in plasma	Anti-B	Anti-A	None	Anti-A and Anti-B
Antigens in red blood cell	<b>P</b> A antigen	<b>↑</b> B antigen	<b>₽</b> A and B antigens	None

https://en.wikipedia.org/wiki/ABO\_blood\_group\_system

#### BLOOD - STRUCTURE AND TYPES

# **Blood Types: Rh Factor**

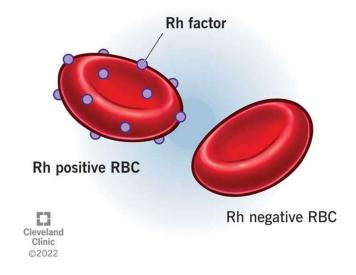
- Structure:
  - Protein present on the RBC surface
  - + Antibodies against what we don't have\*

#### • Function: (similar to ABO)

- 1) Cell Surface Recognition immune system to identify self
- 2) Identify what is foreign and destroy it (directly / indirectly)



Rh factor (or Rhesus factor) is a type of protein on the outside of your red blood cells (RBCs)



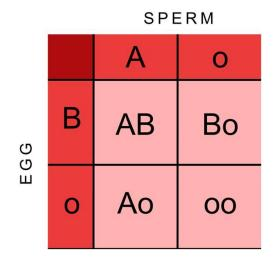
https://my.clevelandclinic.org/health/diseases/21053-rh-factor

#### BLOOD - STRUCTURE AND TYPES

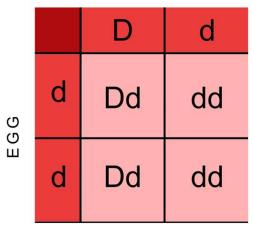
# **Blood Types: Genetics!**

#### How do you get your type?

- = Mendelian Inheritance
- Autosomal genes
- ABO
  - A + B (dominant / codominant) = encodes enzyme types
  - O (recessive) = no enzyme
- Rh
  - Rh / D Antigen (dominant)
  - Or non-functional gene (d)



SPERM

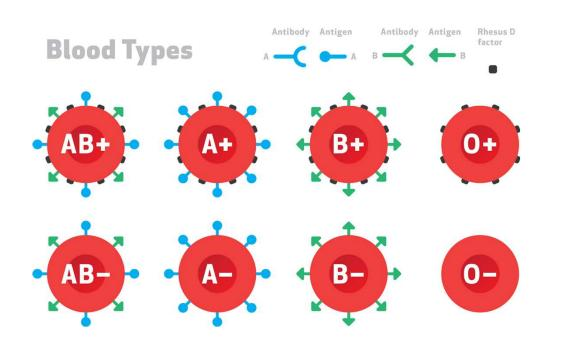


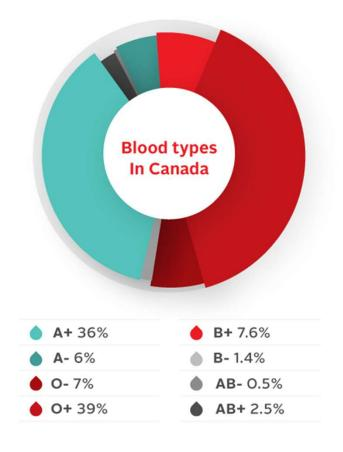




#### BLOOD - STRUCTURE AND TYPES

## **Summary**





Blood.c

BLOOD TYPING AND CLINICAL USE

14



# **Todays Agenda**

Blood Typing and Clinical Use

**Blood – Structure and Types** 

**Blood Typing Tests** 

Why Type? Clinical Use

**Case Study** 

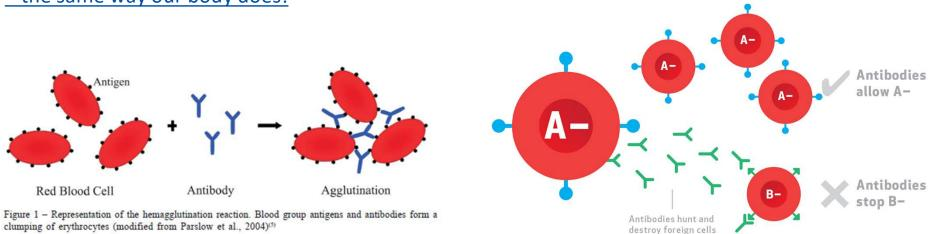
**Medical School** 

#### BLOOD TYPING TESTS

# **Testing**

#### How can we tell them apart?



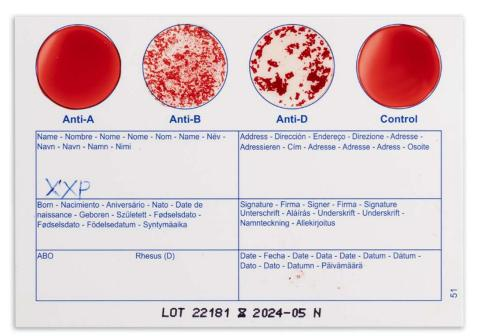


Blood.ca https://biology.stackexchange.com/questions/72271/why-does-anti-a-antibodies-make-type-a-blood-type-clump

#### BLOOD TYPING TESTS

## **Blood Type Test Kits**





https://www.nationalhealthexecutive.com/News/gp-finger-prick-blood-test-copd https://eldoncard.dk/about-eldon/ ttps://www.indiamart.com/proddetail/blood-group-test-kit-biolab-22864583233.htm



#### BLOOD TYPING TESTS

# **Testing Results**

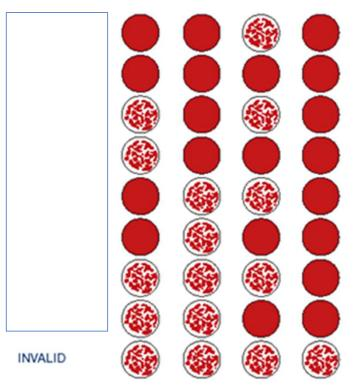
Test yourselves in the lab! I won't reveal the results but you will find out what these mean soon.

Hint: your blood is on the spots, and we add antibodies against the different surface antigens. What does it mean if you see clumping (agglutination?)

#### HOW TO READ YOUR RESULTS

BLOOD TYPE AN

ANTI-A ANTI-B ANTI-D CONTROL



https://www.biologycorner.com/anatomy/blood/blood\_typing\_lab.html



# **Todays Agenda**

Blood Typing and Clinical Use

**Blood – Structure and Types** 

**Blood Typing Tests** 

Why Type? Clinical Use

**Case Study** 

**Medical School** 

# s://www.sciencephoto.com/media/274457/view/blood-bank-refrigerator-containing-blood

#### WHY TYPE? - CLINICAL USE

# **Clinical Use of Blood Typing**

#### What do we use it for?

- 1) Blood Transfusions
- 2) Pregnancy
- 3) Organ Transplants, etc.

#### Why does it matter if we blood type?

- Each of the above has associated risks and complications. Blood typing helps minimize, but doesn't eliminate, those risks.
- Ex: Acute Hemolytic Transfusion Reaction, Hemolytic Disease of the Newborn, etc.





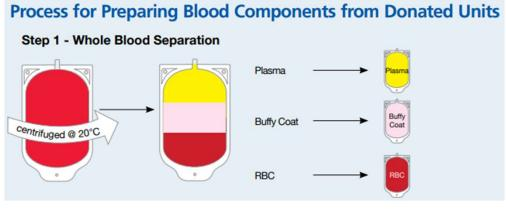
#### WHY TYPE? - CLINICAL USE

# **Transfusions**

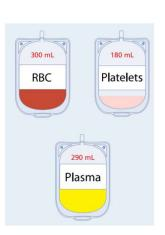
#### **Components (units):**

- (Packed) Red Blood Cells
  - Fridge

- Platelet Pool
  - Room temp.
- Frozen Plasma
  - Freezer, thawed for use



https://transfusionontario.org/wp-content/uploads/2022/10/Bloody-Easy-5-EN.pd



#### WHY TYPE? - CLINICAL USE

# **Packed RBCs**

#### When do we give them?

- 1) Symptoms of Anemia (low RBC/Hb\*)
  - Tachycardia (elevated HR)
  - Hypotension (low BP)
  - Shortness of Breath
  - <u>\*Impaired oxygen delivery</u>
- 2) Acute Blood Loss (Trauma/Surgery)
- 3) Chronic Anemia\*\*
  - Ex: Thalassemia, Sickle Cell Anemia



https://saskblood.ca/blood-products/red-blood-cells/



#### WHY TYPE? - CLINICAL USE

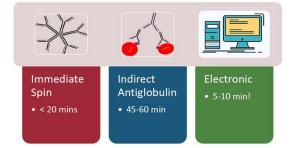
# **Giving a Transfusion**

#### WAIT! What do we need to do first?

- = Test the Patients Blood
- Group and Screen (G&S)

#### = Recheck the Donor Blood (Compatibility)

• Crossmatch (XM)




#### BLOOD TYPING AND CLINICAL USE

Red blood cells	Plasma

Group

- Tells us about ABO and D (Rh) group
- Tests RBCs and plasma separately



- · Looking for non-ABO alloantibodies
- Tests plasma
- Positive in < 5%

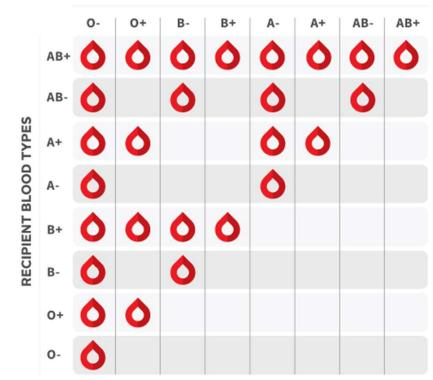
#### WHY TYPE? - CLINICAL USE

# **Giving a Transfusion**

#### **Check In!**

- **Group =** ABO and Rh of recipient
- Screen = non-ABO antibodies that could attack the donor blood
- Crossmatch = makes sure donor blood is compatible with recipient blood (ABO, Rh, and non-ABO)





Blood.ca



#### WHY TYPE? - CLINICAL USE

## **Risks of Transfusion**

#### What could go wrong?

- Acute/Delayed Transfusion Reactions
  - Allergy / Anaphylaxis
  - Febrile non-hemolytic reaction
  - Acute hemolytic transfusion reaction
- + Others

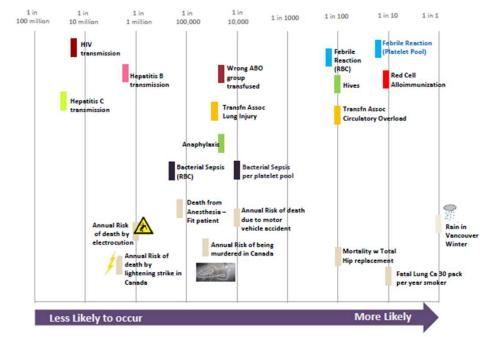
#### What are the alternatives?

- Intraoperative cell salvage
- Antifibrinolytic drugs

#### What is important to get from the patient?

= Informed Consent!





Adapted from: Carson J L et al. Ann Intern Med dol:10.1059/0003-4819-156-12-201205190-00429 And Bloody Easy 4 (2016) and CBS 2018 Surveillance report

#### WHY TYPE? - CLINICAL USE

# O- For All?

If we just had enough O- for everyone, couldn't we avoid most of these risks?

• = No! O- is not the safest option always

	RBC Product Status	Time to get it from the lab	Risks
ed Risk	Uncrossmatched Group O Pre-tagged units	Immediate (transport time)	<ul> <li>Limited supply</li> <li>Delayed hemolytic transfusion reaction</li> </ul>
Reduced	Uncrossmatched ABO-specific units	<10 minutes after patient sample received in lab	<ul> <li>Delayed hemolytic transfusion reaction</li> </ul>
	Crossmatched units	~ 1 h (after sample received in lab)	<ul> <li>Safest, STANDARD OF CARE in elective non- emergent situations</li> </ul>

Best for emergency situations, but when available, a <u>Crossmatched transfusion is the</u> <u>safest option for patients</u>

#### WHY TYPE? - CLINICAL USE

# **Summary: Transfusions**

Blood Donations -> Packed Red Blood Cells

Given to patients experiencing acute blood loss, chronic anemia\*, and symptoms of anemia (tachycardia, hypotension, and shortness of breath)

Perform a Group & Screen and Crossmatch before giving a transfusion

Obtain Informed Consent! There are risks associated with transfusions.







#### WHY TYPE? - CLINICAL USE

# **Pregnancy (If Time)**

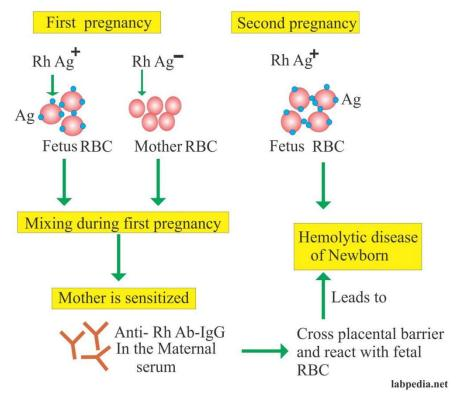
Group and Screen of the Mother

If Rh negative, fetus could be at risk of Hemolytic Disease of the Newborn

- Test for sensitization to Rh (Rh antibodies) that occurs due to blood mixing
- Particularly important for miscarriages or second pregnancies

Solution: test mother early, give Anti-D antibodies (RhoGAM) to prevent sensitization, and assess need for fetal blood transfusion

#### Hemolytic disease of Newborn



ttps://www.esraa.edu.iq/modules/lect/lect/34651865453548124.pd



# **Todays Agenda**

Blood Typing and Clinical Use

**Blood – Structure and Types** 

**Blood Typing Tests** 

Why Type? Clinical Use

**Case Study** 

**Medical School** 



# **Time For A Case Study!**

Let's apply our knowledge



#### CASE STUDY

- A 65 y/o former firefighter comes into the hospital for a scheduled knee replacement surgery this evening.
- They are otherwise healthy, are on no medications, and have no relevant personal or family history of blood/bleeding disorders.
- Vitals are normal and the patient appears well.
- You are a clerk (3rd/4th year med student) and have been tasked with writing the "blood orders" for the operating room in case of the need for transfusion due to surgical complications.



https://medlineplus.gov/kneereplacement.html https://www.fireapparatusmagazine.com/fire-apparatus/langford-bc-fire-rescue-goes-to-brindleemountain-for-its-heavy-rescue/#gref



# 1. What should you next first steps be before the operation? Select all that apply:

A: Order a Group and Screen

B: Order a Crossmatch

C: Get the patient's informed consent

**D:** Prepare 2 units of O- blood on standby



# 1. What should you next first steps be before the operation? Select all that apply:

A: Order a Group and Screen

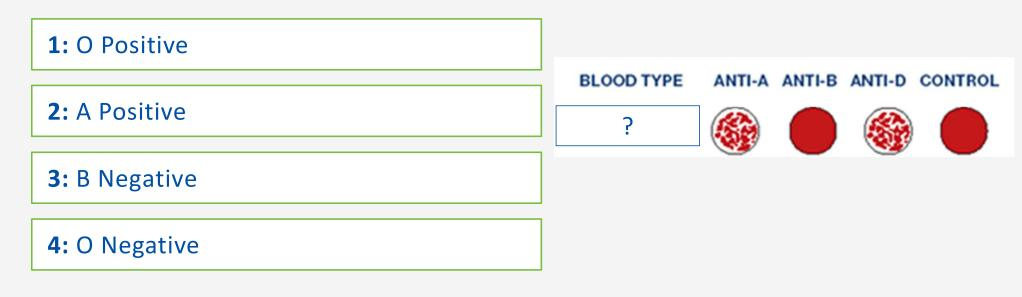
B: Order a Crossmatch

C: Get the patient's informed consent

**D:** Prepare 2 units of O- blood on standby



# 2. You are asked to interpret the results of the Group test. What is this patient's blood type?






# 2. You are asked to interpret the results of the Group test. What is this patient's blood type?

1: O Positive				
	BLOOD TYPE	ANTI-A A	NTI-B ANTI-D	CONTROL
2: A Positive	A-POSITIVE			
3: B Negative		0	•	
4: O Negative				



# 3. The patient has a complication in surgery. Post-op they show signs of anemia. What types of blood can this patient receive? Select all that apply:





# 3. The patient has a complication in surgery. Post-op they show signs of anemia. What types of blood can this patient receive? Select all that apply:

1: O positive	<b>3:</b> A negative	
2: B negative	<b>4:</b> A positive	



# 4. Bonus: Patient is also indicated to receive frozen plasma. What types of <u>plasma</u> can this patient receive? Select all that apply (Hint – blood plasma contains the antibodies!)

1: Plasma from Type O

2: Plasma from Type A

**3:** Plasma from Type B

**4:** Plasma from Type AB



# 4. Bonus: Patient is also indicated to receive frozen plasma. What types of <u>plasma</u> can this patient receive? Select all that apply (Hint – blood plasma contains the antibodies!)

1: Plasma from Type O

**2:** Plasma from Type A

**3:** Plasma from Type B

4: Plasma from Type AB

#### LECTURE SUMMARY

# **Summary**

#### **Blood: Structure and Types**

- ABO
- Rh factor

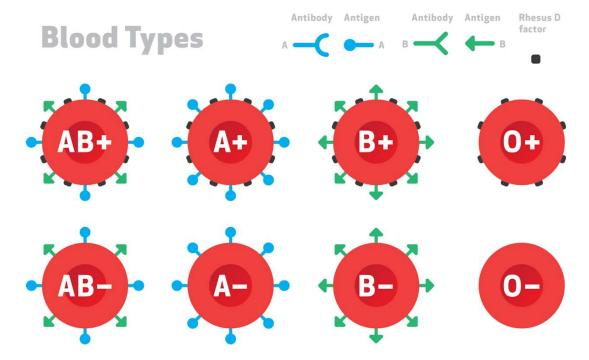
#### **Blood Typing Tests**

#### Why Type? – Clinical Use

• Transfusions & Pregnancy

#### **Case Study**

#### **Structure determines function!**





# References

- 1. Blood Transfusion | HealthLink BC. (n.d.). Retrieved May 3, 2023, from https://www.healthlinkbc.ca/health-topics/blood-transfusion
- 2. Blood Type Test | HealthLink BC. (n.d.). Retrieved May 3, 2023, from https://www.healthlinkbc.ca/tests-treatmentsmedications/medical-tests/blood-type-test
- 3. Blood types. (n.d.). Retrieved May 3, 2023, from https://www.blood.ca/en/blood/donating-blood/what-my-blood-type
- 4. Callum et al. Bloody Easy 5: Blood Transfusions, Blood Alternatives, and Transfusion Reactions: A guide to transfusion medicine, 5th ed. 2022.
- 5. Dean, L. (2005b). The ABO blood group. In Blood Groups and Red Cell Antigens [Internet]. National Center for Biotechnology Information (US). https://www.ncbi.nlm.nih.gov/books/NBK2267/
- 6. Diagnostic approach to anemia in adults—UpToDate. (n.d.). Retrieved May 3, 2023, from https://www.uptodate.com/contents/diagnostic-approach-to-anemia-inadults?search=anemia&source=search\_result&selectedTitle=1~150&usage\_type=default&display\_rank=1
- 7. Rh Sensitization During Pregnancy | HealthLink BC. (n.d.). Retrieved May 3, 2023, from https://www.healthlinkbc.ca/pregnancy-parenting/pregnancy/risks-and-complications-during-pregnancy/rh-sensitization-during
- 8. Romanos-Sirakis, E. C., & Desai, D. (2022). ABO Blood Group System. In StatPearls [Internet]. StatPearls Publishing. https://www.ncbi.nlm.nih.gov/books/NBK580518/
- 9. Tapley, L. (2023). Practical Transfusion Medicine [Lecture notes]. UBC Faculty of Medicine, Kelowna, BC (delivered virtually).
- 10. The ABCs of ABO Blood Types and Canadian Blood Services. (n.d.). Retrieved May 3, 2023, from https://www.blood.ca/en/research/our-research-stories/research-education-discovery/abcs-abo-blood-types
- 11. Ro blood. (n.d.). NHS Blood Donation. Retrieved May 4, 2023, from https://www.blood.co.uk/why-give-blood/demand-fordifferent-blood-types/roublood/ clinical use



# **Todays Agenda**

**Blood Typing and Clinical Use** 

**Blood – Structure and Types** 

**Blood Typing Tests** 

Why Type? Clinical Use

**Case Study** 

**Medical School** 

#### MEDICAL SCHOOL

# **Medical School!**

Earl Marriott Secondary (Class of 2016) UBC Vancouver (Class of 2020, BSc Major in Pharmacology)

#### Wrote MCAT in Summer 2020

Applied to UBC, Western, and McMaster for 2021 cycle. Interviewed and accepted to UBC, deferred to start in 2022.

I'll do my best to answer any of your application questions, but the UBC website is the best resource (https://mdprogram.med.ubc.ca/admissions/before -you-apply/). Other sources for MCAT, etc.





# Thank you!

Any Questions?



Sli.do Code: 5539298